

Love Every Drop

Water for life, livelihoods and landscapes



















Climate change



- Warm summers, mild winters, more storms
- 1200 megalitres of water supplied each day
- By 2040 we could lose 12.7 megalitres of water each day (worst case 154 Ml, 567 with growth and sustainable abstraction)
- How can we continue to supply our customers?



Managing this vital resource




SMART ENVIRONME


 Reducing leakage. Nearly 10% reduction between 2010 and 2015.





Working with others







141 111

Water metering

2015 - 77% domestic customers using a meter

2020 - 88%

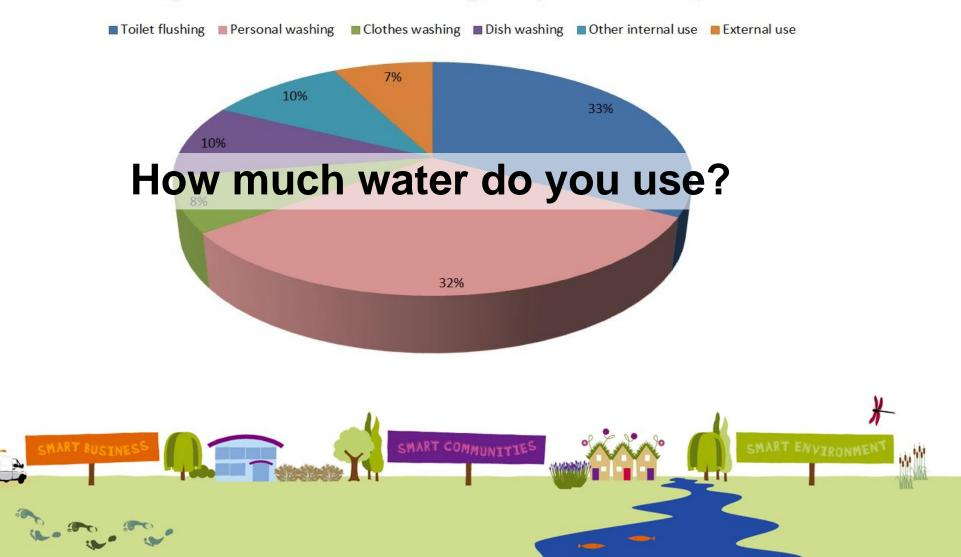




SMART ENVIRONMEN

How much water do our customers use?

Anglian Water customer's average daily water consumption



Energy Saving Trust Calculator Google - anglian water calculator



love every drop anglianwater

In the UK, approximately **25-30%** of an average household gas/ electricity bill is down to heating of water – that equates to about £200 a year



Bits and bobs













SHOWN LOCATION OF INTERNAL STOP TAP



